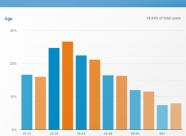
This Yea	ar 🔶 Prev.	Year 🤇	Views	s 🔺 %	Change fr	om Previ	ous Year		lvg. Enga	gement T	ime
Jul 1, 2022 - Jun 30 Jul 1, 2021 - Jun 30											
10,000											
5,000		m			hace	~~~~~~~~~~~~~~~~~~~~~~~~~~~~~~~~~~~~~~	and	han	A dana	mann	A
August 2	022 September 2022	October 2022	November 2022	December 2022	January 2023	February 2023	March 2023	April 2023	May 2023	June 2023	

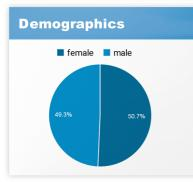
OBMA Website Insights

July 1, 2022 - June 30, 2023

Channels	
18.2%	 Organic Search Direct (Other) Referral Social Display Email Paid Search Generic Paid Search



Demographics



Social Referrals (+7%)

Social Network	Sessions	% Sessions
1. Facebook	2,980	69.46%
2. Instagram	789	18.39%
3. Pinterest	137	3.19%
4. Instagram Stories	118	2.75%
5. Twitter	105	2.45%
5. reddit	53	1.24%
7. YouTube	51	1.19%
B. Naver	16	0.37%
9. Yelp	14	0.33%
10. TripAdvisor	8	0.19%

Views (total pages viewe	ed) Sessions	Users
631,006	+7%) 447,924 (+7%)	289,133 (+11%)
ANNUAL	Attractions & Annual Events Top pages ranked by number of views. #1 Sunset Cliffs, #2 Farmers Market, #3 OB Street Fai Cook-Off, #4 Dog Beach, #5 OB Pier, #6 Oktoberfest, Paddy's O'Beach Party, #8 Lighthouse, #9 Kiwanis Kiti #10 Beaches, #11 Taste of OB, and #12 Dusty Rhode	#7 St 6%
ANNUAL	Beach Cam, Photos, & Video A second streaming camera with a view of up N was added and a new stationary camera has re previous "Beach Cam" which is used by viewers the weather and surf conditions before visiting of	lewport Ave placed the s to check 0 152,526
ANNUAL	Local Business Directory Accessed from the OBMA website using the so or main menu navigation as well as directly th search engine results. Available categories: I Shopping, Visit, Services, and Community Re	hrough Dining, 3%
ANNUAL	News, Parking, Maps, & Grou The OBMA website offers many resources. With twelves months the following content was adder website; 117 local news posts, 51 blog posts, 12 This content is also distributed through social m	hin the last d to the 2 newsletters.
VICTORIA CONTRACTOR OF CONTRAC	Home Screen In 2022 Intrepid Network completed the develop functionality requirements for the successor well primary goal for 2023 is to finish content migratic legacy website to the current platform.	bsite. Our
ANNUAL	Online Shop Holiday shopping and annual events are the Or most active times of year with visitors purchasin goers buying tickets, and vendors paying booth merchandise is added each year to promote Oc	g gifts, event fees. New 1%



Website Viewer Profile

We Know Your Market

Good Vibes. High Tides.

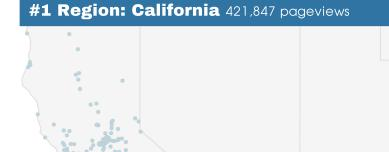
The Ocean Beach San Diego website boasts over half a million pageviews each year.

Visitors come to our website because they are interested in what Ocean Beach has to offer.

This means you have the opportunity to leverage our site's traffic to get in front of your potential customers.

Top 5 States

	Users
California	359,926
Washington	39,954
Oregon	27,655
Arizona	19,992
Nevada	18,206



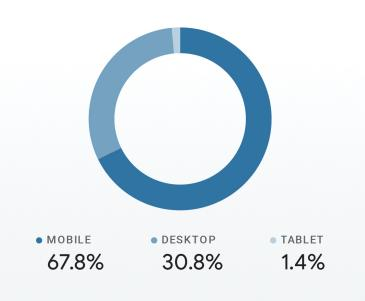
Website Insights

Views	696K
User Engagement	453K

Top 10 Cities

	Pageviews
San Diego	187,756
Los Angeles	93,698
San Jose	14,731
Phoenix	10,031
Chicago	9,379
Las Vegas	6,230
New York	6,097
El Cajon	5,378
Chula Vista	4,620
San Francisco	4,233





Ocean Beach MainStreet Association

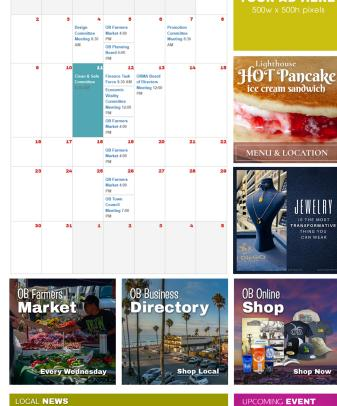


OCEAN BEACH

MAINSTREET ASSOCIATION

Web Ad Placement





LOCAL NEWS		
OB GIFT GUIDE		NOTIFICATIONS
Happy Holidays From OBMA & Holiday Gift Ideasl		Enter Your Email
Main Street Small Business Tax Credit II		
Chickenheadz Special		SUBSCRIE
Taste Of Ocean Beach - Nov 9th		
OB Learn Self Defense		Ocean Beach MainSt
Volunteers Needed For The OB Oktoberfest		
OBMA Main Street Clean Up		Design, Promotion, Financ
Join Rock & Roll San Diego For Sounds By The Sea At Saratoga Park		Economic Vitality, Clean & Safe Committee
	READ MORE	Benefits and Resources
	READ MORE	Membership & Resource
	Subscribe RSS Feed 🛓	

Contract Each MAINSTREET ASSOCIATION Contract Mainstructure Contract Statistics Member InFO Resources Contract Statistics Contract Statistics Contract Statistics Statistics Remover Resources Remover Information Statistics Remover Information Storehood Information Stor

Get better exposure for your business!

Advertising on **OceanBeachSanDiego.com** is available <u>only</u> to OBMA members.

Ads will also be posted to OBMA social media channels (Facebook, Instagram, and Twitter).

Please submit images at a minimum of 1080p x 1080p

AD RATES

Ad	Price
Large Square	\$600 for 6 months

All ads rotate on all sub-pages. Large Square ads appear on all sub-pages. Click through rates and impression statistics available on request.

Formats

FILE REQUIREMENTS .GIF, .JPEG .PNG, or .PSD, Max File Size ≤ 30 kilobytes

Link

on

When submitting ads, please specify where your banner ad should link.

Additional Info

We will work with your artist or with you to design ads for your business. You may provide us with photos, text, and contact info for the ad. Contact us if you have questions.

Questions?

Contact us any time.

Phn (619) 224-4906 info@oceanbeachsandiego.com

1868 Bacon St., #A San Diego, CA 92107

Open: M-F 10am-4pm